

Subje

	DRAWN BY	DDS	22/02/03
retrol, Inc. Not for construction. ect to change without notice.	FINAL APPROVAL	FC	23/02/23

ELECTRIC FIRE PUMP CONTROLLER WITH AUTOMATIC TRANSFER SWITCH

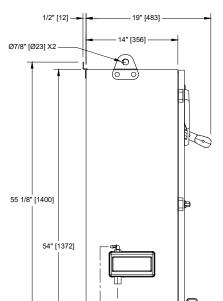
MODEL: FTA1000/FTA1250/FTA1300

BUILT TO THE LATEST EDITION OF THE NFPA20 & NFPA70



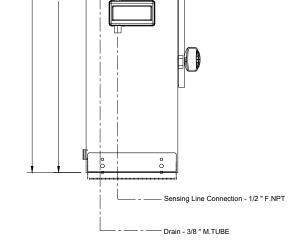


DD1000-822 /E THIRD ANGLE PROJECTION DWG REV. 0



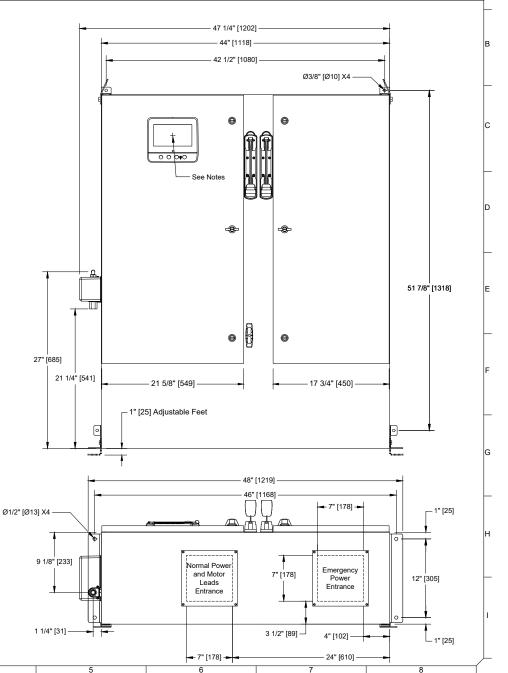
DD/MM/YY

Voltage / Power Table				
Voltage	Min HP	Max HP		
208	40	60		
220 - 240	40	75		
380 - 400 - 415	75	125		
440 - 480	75	150		
600	100	200		



Notes:

- Standard NEMA: NEMA 2
- Standard paint: textured red RAL 3002. All dimensions are in inches [millimeters].
- Center of screen: 47-5/8" [1208] from bottom.
 Bottom conduit entrance through removable gland plate recommended.
- Use watertight conduit and connector only.
- Protect equipment against drilling chips.
- Door swing equal to door width.



Copyright © 2023 Firetrol Inc. All right reserved. This drawing and the information contained or depicted herein are the sole property of Firetrol Inc. Copies are communicated to the recipient in strict confidence and may not be retransmitted, published, reproduced, copied or used in any manner, including as the basis for the manufacture or sale of any products, without the express prior written consent of Firetrol Inc.